

# **Economic Snapshot**

July 2019

^ percentage change from previous quarter
\*\* Based on ANZ Job Advertisement Series released 6 August 2019
\*\*\* Based on NAB Monthly Business Survey released 6 August 2019
# Date of Publication figures based on those available at 14 August 2019

## Cash Rates (%)



Jul 2019 Mar 2019 Jul 2018

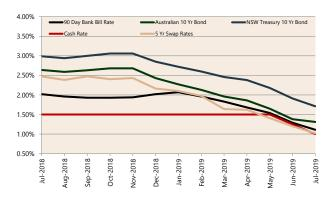
# Consumer Price Index Australian All Groups\*



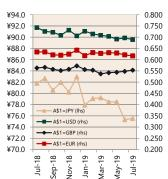




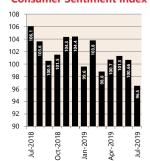
### **Interest Rates**



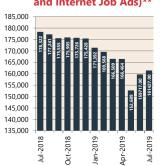
# **Exchange Rates (per \$A)**



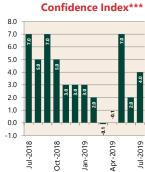
#### Westpac - Melbourne Institute Consumer Sentiment Index



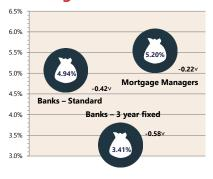
# ANZ Job Series (Newspaper and Internet Job Ads)\*\*



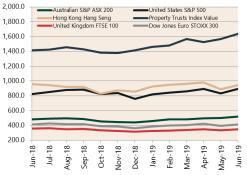
# NAB Business

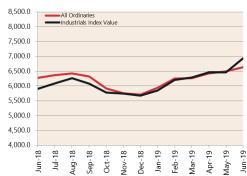


## Housing Loan Lending Rates Indicator

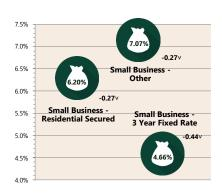


## **Share Prices and Indices**





# **Business Loan Lending Rates Indicator**

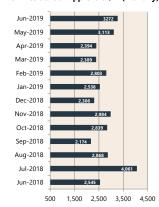


# **Dwelling Approvals & Investment**

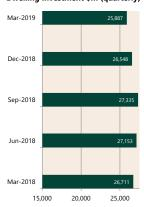
**Private Sector** 

#### **Dwelling Approvals (monthly)** Jun-2019 May-2019 14 244 Apr-2019 13.991 Mar-2019 Feb-2019 Jan-2019 14,279 Nov-2018 Oct-2018 Sep-2018 Aug-2018 16.155 Jul-2018 Jun-2018 5,000 10,000 15,000 20,000

### Non-Residential Approvals \$m (monthly)



### Dwelling Investment \$m (quarterly)



N.B. This data is compiled using publicly available publications which are produced in arrears to the current month.