

Economic Snapshot

November 2019

^ percentage change from previous quarter * Based on ABS CPI released 30 October 2019

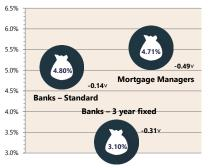
Exchange Rates (per \$A)

** Based on ANZ Job Advertisement Series released 2 December2019 *** Based on NAB Monthly Business Survey released 10 December2019 # Date of Publication figures based on those available at 13 December 2019

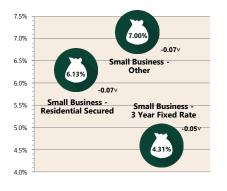
Cash Rates



Housing Loan Lending Rates Indicator

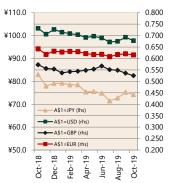


Business Loan Lending Rates Indicator



Interest Rates





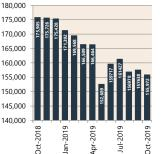
NAB Business Confidence Index***

Nov-2019

Oct-19

19

Sep-



ANZ Job Series (Newspaper

and Internet Job Ads)**

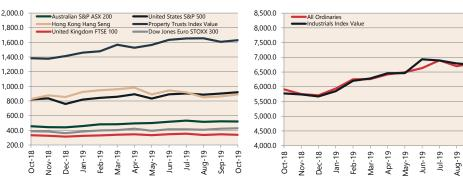
8.0 70 6.0 5.0 4.0 3.0 2.0 1.0 0.0 -1.0 -2019 Feb-2019 Aug-2019 Oct-2019 -201 May-No.

Share Prices and Indices

May-2019

Aug-2019

-201



Private Sector Dwelling Approvals & Investment

Dwelling Approvals (monthly)



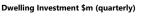


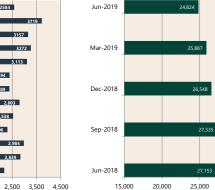
174

1,500

500

Sep-2018





N.B. This data is compiled using publicly available publications which are produced in arrears to the current month.

0

The information provided within this research report should be regarded solely as a general guide. We believe that the information herein is accurate however no warranty of accuracy or reliability is given in relation to any advice or information contained in this publication and nor any responsibility for any loss or damage whatsoever arising in any way for any representation, act or omission, whether expressed or implied (including responsibility to any person or entity by reason of negligence) is accepted by Preston Rowe Paterson Australasia Pty Ltd or any of its associated offices or any officer, agent or employee of Preston Rowe Paterson Australasia Pty Ltd.

5.000 10.000 15.000 20.000

Westpac - Melbourne Institute

Consumer Sentiment Index

108

106

104

102

100

98

96

94

92

Nov-2018 ^{-eb-2019}