

## **Economic Snapshot**

February 2020

0.800

0.750

0 700

0.650

0.600 0.550

0.500 0.450

0.400

0.350

0.300

0.250

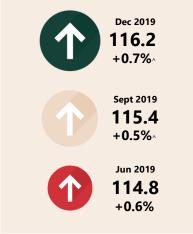
0.200

^ percentage change from previous quarter
\* Based on ABS CPI released 29 January 2020
\*\*\* Based on NAB Monthly Business Survey released 10 March 2020
# Date of Publication figures based on those available at 19 March 2020

#### **Cash Rates**



# Australian All Groups\*



Lending Rates Indicator

**0.0**v

Lending Rates Indicator

-0.0

Banks – 3 year fixed

08

0.0

Mortgage Managers

-0.02v

-0.0

Small Business

**3 Year Fixed Rate** 

mall Business

Other

**Housing Loan** 

Banks – Standard

**Business Loan** 

6.099

Small Business

**Residential Secured** 

6.5%

6.0%

5.5%

5.0%

4.5%

4.0%

3.5%

3.0%

7.5%

7.0%

6.5%

6.0%

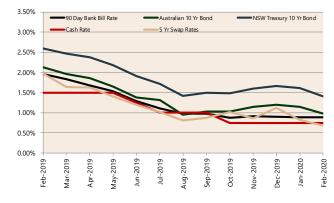
5.5%

5.0%

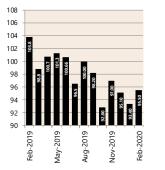
4 5%

4 0%

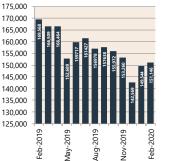
#### **Interest Rates**



Westpac - Melbourne Institute **Consumer Sentiment Index** 







**NAB Business Confidence Index\*\*\*** 

-19 19 20

-to

Dec-Feb-

24.868

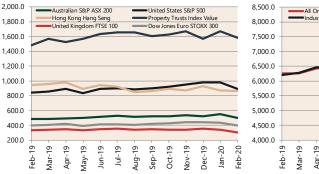
25 60.

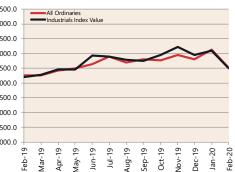
24,824

25,000



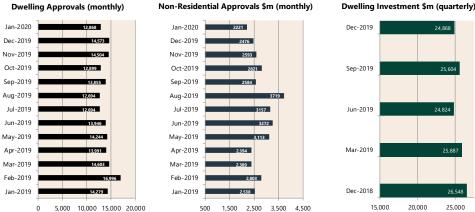
### Share Prices and Indices





#### **Private Sector Dwelling Approvals & Investment**

**Dwelling Approvals (monthly)** Non-Residential Approvals \$m (monthly)



N.B. This data is compiled using publicly available publications which are produced in arrears to the current month.

The information provided within this research report should be regarded solely as a general guide. We believe that the information herein is accurate however no warranty of accuracy or reliability is given in relation to any advice or information contained in this publication and nor any responsibility for any loss or damage whatsoever arising in any way for any representation, act or omission, whether expressed or implied (including responsibility to any person or entity by reason of negligence) is accepted by Preston Rowe Paterson Australasia Pty Ltd or any of its associated offices or any officer, agent or employee of Preston Rowe Paterson Australasia Pty Ltd.

Exchange Rates (per \$A)

A\$1=IPY (lbs)

A\$1=USD (rhs)

A\$1=GBP (rhs)

Aug-19

A\$1=EUR (rhs)

¥110.0

¥100.0

¥90.0

¥80.0

¥70.0

¥60.0

¥50.0

19 19 -19

Feb-Apr-'nſ