

# **Economic Snapshot**

March 2020

^ percentage change from previous quarter

\* Based on ABS CPI released 29 January 2020

\*\* Based on ANZ Job Advertisement Series released 14 April 2020

\*\*\* Based on NAB Mothly Business Survey released 7 April 2020

# Date of Publication figures based on those available at 22 April 2020

### **Cash Rates**

Apr 2020



Mar 2020

# **Consumer Price Index** Australian All Groups\*



116.2 +0.7%

Mar 2019

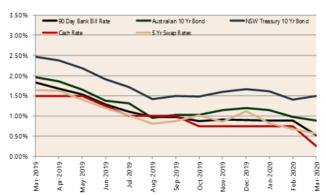


Sept 2019 115.4 +0.5%

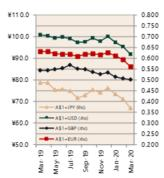


Jun 2019 114.8 +0.6%

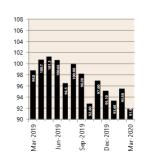
### **Interest Rates**



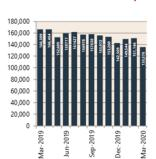
# **Exchange Rates (per \$A)**



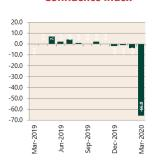
#### Westpac - Melbourne Institute **Consumer Sentiment Index**



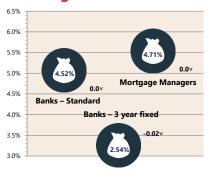
#### **ANZ Job Series (Newspaper** and Internet Job Ads)\*\*



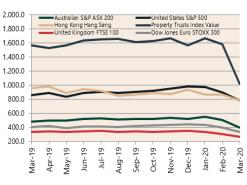
#### **NAB Business** Confidence Index\*\*\*

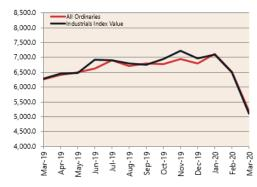


### **Housing Loan Lending Rates Indicator**

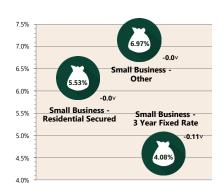


### Share Prices and Indices



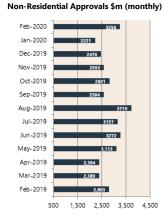


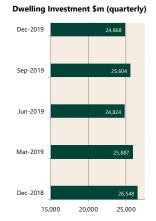
## **Business Loan Lending Rates Indicator**



### **Private Sector Dwelling Approvals & Investment**







N.B. This data is compiled using publicly available publications which are produced in arrears to the current month.