

Economic Snapshot

.20

늘 Sep-Nov-

May 2021

0.700

0.600

0.500

0.400

0.200

A\$1=JPY (lhs)

- A\$1=USD (rhs)

- A\$1=GBP (rhs A\$1=EUR (rhs)

-21

May-

** Based on ANZ Job Advertisement Sense of Publication from previous quarter

** Based on ANZ Job Advertisement Series released 10 May 2021

*** Based on ANZ May Board Based on NAB Monthly Business Survey released 30 May 2021

Date of Publication figures based on those available at 19 May 2021

Cash Rates



May 2021 Feb 2021 May 2020

Consumer Price Index Australian All Groups*



Mar 2021 117.9 +0.6%

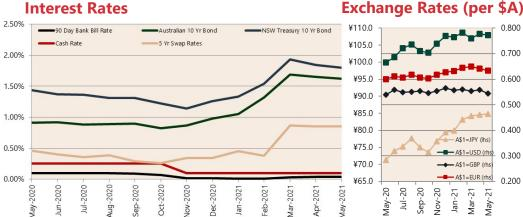


Dec 2020 117.2 +0.9%



Mar 2020 116.2 +0.7%

Interest Rates



150,000

100,000

50.000

Westpac - Melbourne Institute Consumer Sentiment Index

115

110

105

100

95

90

85

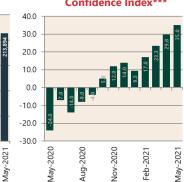
80

Λay-

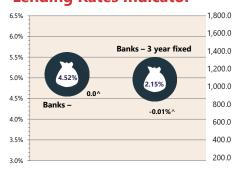




50 Jan-21



Housing Loan Lending Rates Indicator



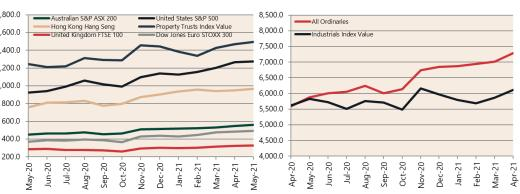
Share Prices and Indices

9

2021

Feb-

May-2021



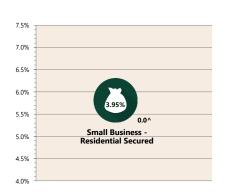
Nov-2020

Aug-2

2021

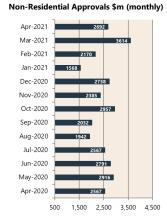
eb-

Business Loan Lending Rates Indicator

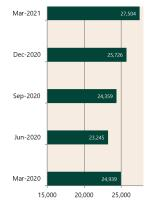


Private Sector

Dwelling Approvals (monthly) Apr-2021 Feb-2021 Jan-2021 Nov-2020 Oct-2020 Aug-2020 Jul-2020 13,821 May-2020 Apr-2020 5,000 10,000 15,000 20,000 25,000



Dwelling Investment \$m (quarterly)



N.B. This data is compiled using publicly available publications which are produced in arrears to the current month.