

Economic Snapshot

August 2021

percentage change from previous quarte
* Based on ABS CPI released 28 July 202

Cash Rates



Aug 2021 May 2021 Aug 2020

Consumer Price Index Australian All Groups*



Jun 2021 118.1 +0.8%



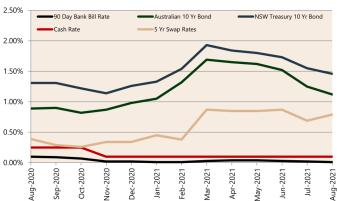
Mar 2021 117.9

+0.6%

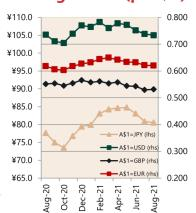


Jun 2020 116.6 +0.3%

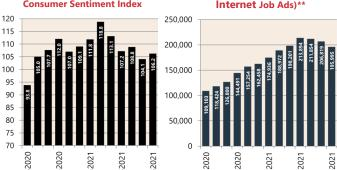
Interest Rates



Exchange Rates (per \$A)



Westpac - Melbourne Institute Consumer Sentiment Index



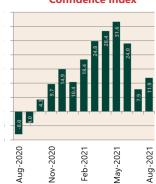
ANZ Job Series (Newspaper and

Feb-

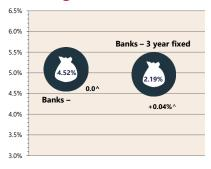
Nov-

Aug-

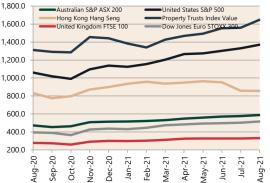
NAB Business Confidence Index

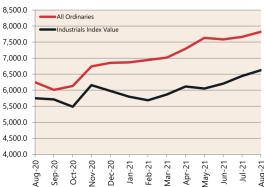


Housing Loan Lending Rates Indicator

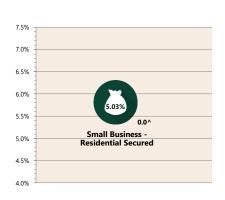


are Prices and Indices



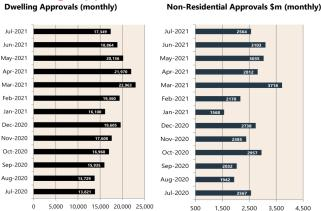


Business Loan Lending Rates Indicator

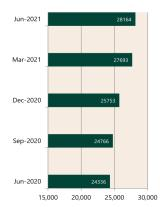


Private Sector **Dwelling Approvals**

Dwelling Approvals (monthly)



Dwelling Investment \$m (quarterly)



N.B. This data is compiled using publicly available publications which are produced in arrears to the current month.