

Economic Snapshot

July 2021

percentage change from p
* Based on ABS CPI release

Cash Rates

Jul 2021



Apr 2021

Consumer Price Index Australian All Groups*



Jun 2021 118.1 +0.8%

Jul 2020



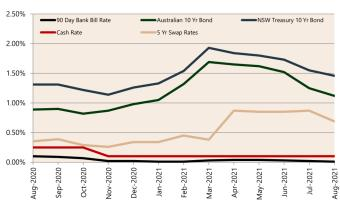
Mar 2021 117.9

+0.6%

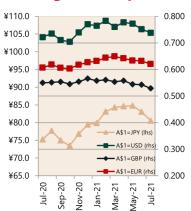


Jun 2020 116.6 +0.3%

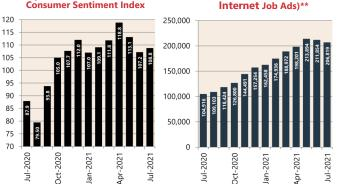
Interest Rates



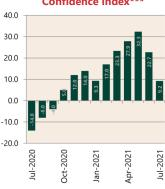
Exchange Rates (per \$A)




Westpac - Melbourne Institute



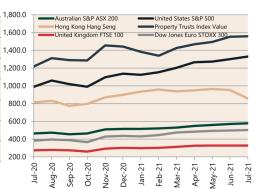
NAB Business Confidence Index



Housing Loan Lending Rates Indicator

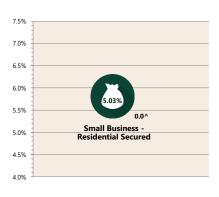


\exists oct. Jan Share Prices and Indices



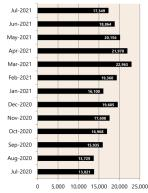


Business Loan Lending Rates Indicator



Private Sector **Dwelling Approvals**

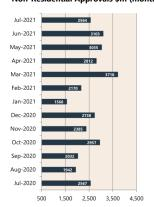
Dwelling Approvals (monthly)



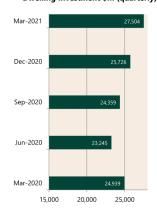
Non-Residential Approvals \$m (monthly)

ANZ Job Series (Newspaper and

Apr-



Dwelling Investment \$m (quarterly)



N.B. This data is compiled using publicly available publications which are produced in arrears to the current month.