

# **Economic Snapshot**

June 2021

^ percentage change from previous q \* Based on ABS CPI released 28 July

#### **Cash Rates**

Jun 2021



Mar 2021

Jun 2020

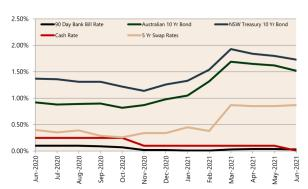
### **Consumer Price Index** Australian All Groups\*



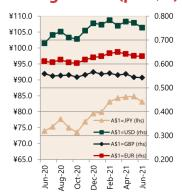




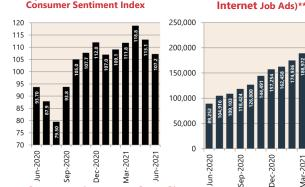
#### **Interest Rates**



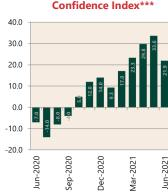
## **Exchange Rates (per \$A)**



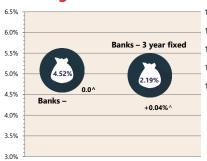
#### Westpac - Melbourne Institute Consumer Sentiment Index



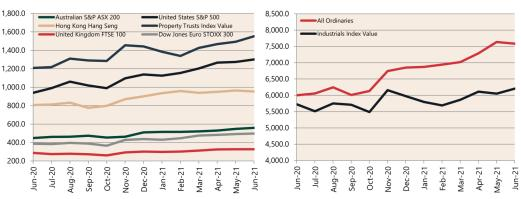
## **NAB Business**



#### **Housing Loan Lending Rates Indicator**



## Share Prices and Indices

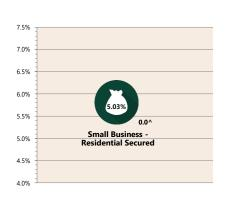


Jun-2021

-2021


**ANZ Job Series** (Newspaper and

## **Business Loan Lending Rates Indicator**

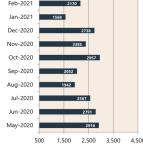


#### Private Sector

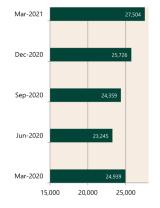
**Dwelling Approvals (monthly)** Apr-2021 Feb-2021 Jan-2021 Nov-2020 Oct-2020 Sep-2020 Aug-2020 Jun-2020 May-2020 10,000 15,000 20,000 25,000 5,000



Non-Residential Approvals \$m (monthly)



### Dwelling Investment \$m (quarterly)



N.B. This data is compiled using publicly available publications which are produced in arrears to the current month.