

Economic Snapshot

November 2021

^ percentage change from previous quarte * Based on ABS CPI released 27 October 202'

Cash Rates



Nov 2021

Aug 2021 Nov 2020

Consumer Price Index Australian All Groups*



Sep 2021 119.7 +0.8%



Jun 2021 118.1

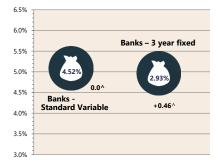
+0.8%



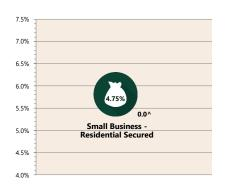
Sep 2020 116.2

+1.6%

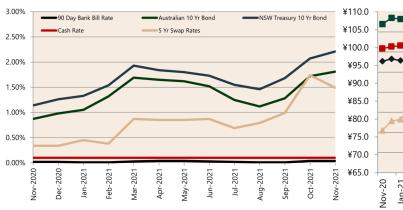
Housing Loan Lending Rates Indicator



Business Loan Lending Rates Indicator



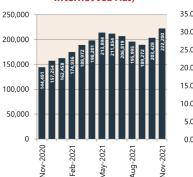
Interest Rates



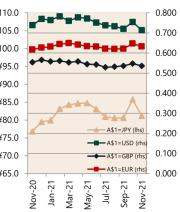
Westpac - Melbourne Institute Consumer Sentiment Index



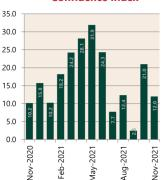
ANZ Job Series (Newspaper and Internet Job Ads)**



Exchange Rates (per \$A)

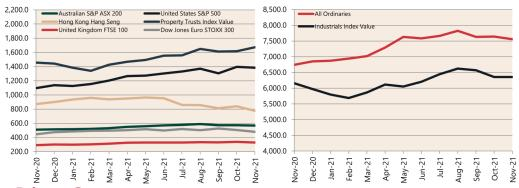


NAB Business Confidence Index



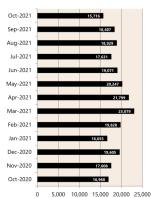
Share Prices and Indices

Feb-

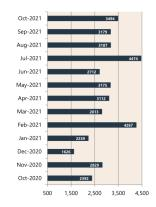


Private Sector **Dwelling Approvals**

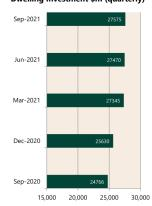
Dwelling Approvals (monthly)



Non-Residential Approvals \$m (monthly)



Dwelling Investment \$m (quarterly)



N.B. This data is compiled using publicly available publications which are produced in arrears to the current month.