

Economic Snapshot

April 2022

^ percentage change from previous quarter

^ percentage change from previous quarter

* Based on ABS CPI released 27 April 2022

** Based on ANZ Job Advertisement Series released 10 May 2022

** Based on NAB Monthly Business Survey released 20 May 2022

Date of Publication figures based on those available at 30 May 2022

Cash Rates



Apr 2022

Jan 2022

Apr 2021

Consumer Price Index Australian All Groups*



Mar 2022 123.9 +2.1%



Dec 2021 121.3 +1.3%

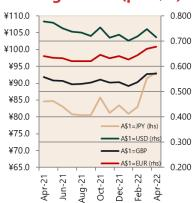


Mar 2021 117.9 +0.6%

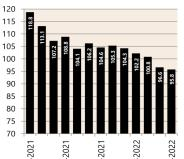
Interest Rates



Exchange Rates (per \$A)

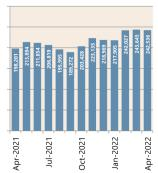


Westpac - Melbourne Institute Consumer Sentiment Index

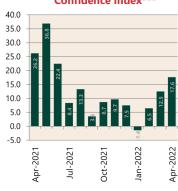


≐


ANZ Job Series (Newspaper and Internet Job Ads)**



NAB Business Confidence Index³

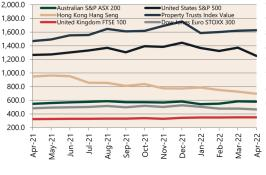


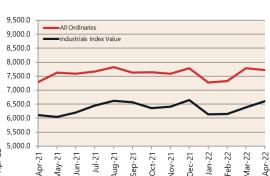
Housing Loan Lending Rates Indicator



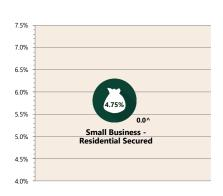
Oct hare Prices and Indices

Jan-

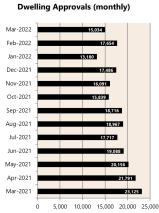


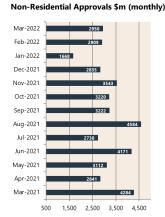


Business Loan Lending Rates Indicator

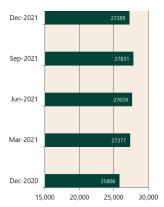


Private Sector





Dwelling Investment \$m (quarterly)



N.B. This data is compiled using publicly available publications which are produced in arrears to the current month.