

Economic Snapshot

April 2023

^ percentage change from previous quarter

^ percentage change from previous quarter

* Based on ANZ-Roy Morgan Australian Consumer Confidence released 26 May 2023

** Based on NAB Monthly Business Survey released 2 May 2023

Date of Publication figures based on those available at 30 May 2023

Cash Rates



3.10% 0.10%

Apr 2023

Jan 2022

Apr 2022

Consumer Price Index Australian All Groups*



Mar 2023 132.6

+7.0%^YoY

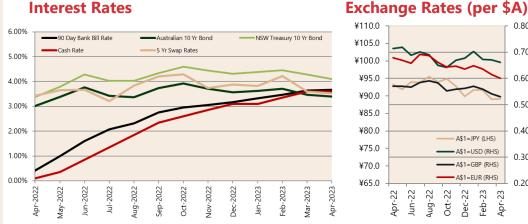


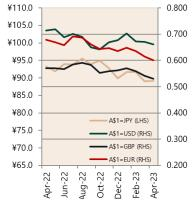
Dec 2022 130.8 +7.8%_{^YoY}



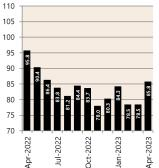
Mar 2022 123.9 +5.1%_{^YoY}

Interest Rates

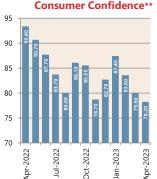




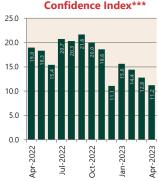
Westpac - Melbourne Institute



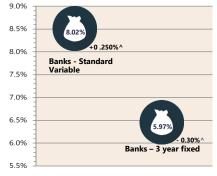
ANZ-Roy Morgan Australian Consumer Confidence**



NAB Business

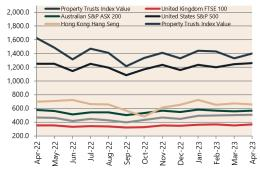


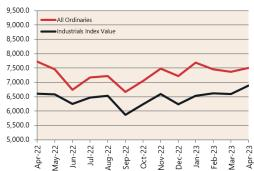
Housing Loan Lending Rates Indicator



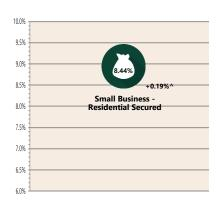
Share Prices and Indices

lan-

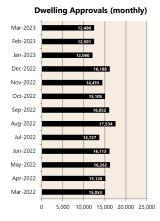


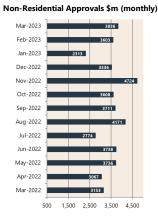


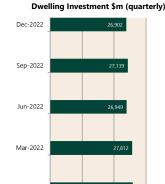
Business Loan Lending Rates Indicator



Private Sector Dwelling Approvals







20,000

25,000

30,000

15,000

N.B. This data is compiled using publicly available publications which are produced in arrears to the current month.

The information provided within this research report should be regarded solely as a general guide. We believe that the information herein is accurate however no warranty of accuracy or reliability is given in relation to any advice or information contained in this publication and nor any responsibility for any loss or damage whatsoever arising in any way for any representation, act or omission, whether expressed or implied (including responsibility to any person or entity by reason of negligence) is accepted by Preston Rowe Paterson Australasia Pty Ltd.