

Economic Snapshot

February 2023

^ percentage change from previous quarter
* Based on ABZ-Roy Morgan Australian Consumer Confidence released 25 January 2023
*** Based on ANZ-Roy Morgan Australian Consumer Confidence released 17 March 2023
*** Based on NAB Monthly Business Survey released 14 February 2023
Date of Publication figures based on those available at 13 April 2023

Cash Rates



2.85% 0.10%

Feb 2023

Nov 2022

Feb 2022

Consumer Price Index Australian All Groups*



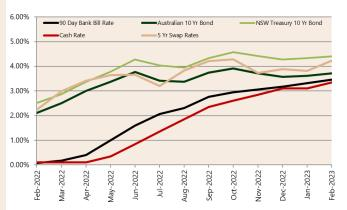
Dec 2022 130.8 +7.8%_{^YoY}

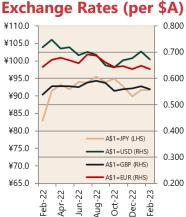
Sep 2022 128.4 +7.3%^YoY

Dec 2021 121.3

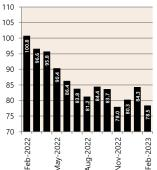
+3.5%_{^YoY}

Interest Rates





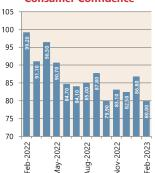




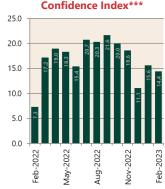
Feb-

√ay-

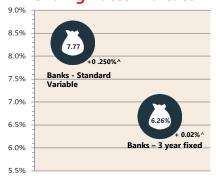
ANZ-Roy Morgan Australian Consumer Confidence**



NAB Business

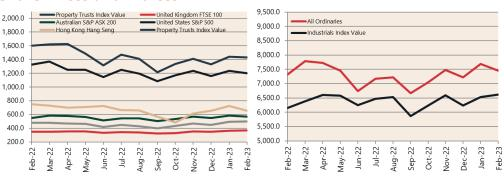


Housing Loan Lending Rates Indicator

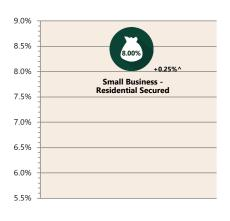


Share Prices and Indices

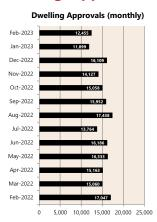
Feb-

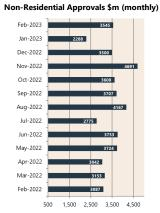


Business Loan Lending Rates Indicator

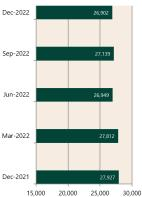


Private Sector Dwelling Approvals





Dwelling Investment \$m (quarterly)



N.B. This data is compiled using publicly available publications which are produced in arrears to the current month.