

# **Economic Snapshot**

January 2023

Exchange Rates (per \$A)

0.800

0.700

0.600

0.500

0.400

0.300

0.200

^ percentage change from previous quarter \* Based on ANZ-Roy Morgan Australian Consumer Confidence released 75 January 2023 \*\*\* Based on NAB Monthly Business Survey released 14 February 2023 # Date of Publication figures based on those available at 10 March 2023

¥110.0

¥105.0

¥100.0 ¥95.0

¥90.0

¥85.0

¥80.0

¥75.0

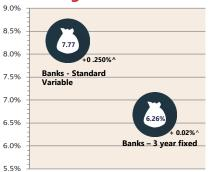
¥70.0

¥65.0

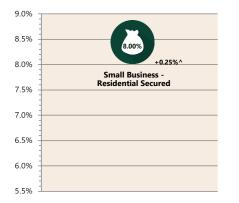
#### **Cash Rates**



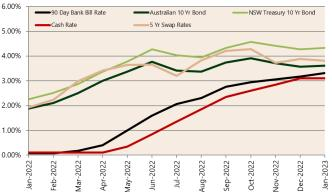
#### **Housing Loan** Lending Rates Indicator

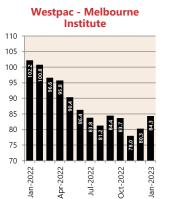


#### **Business Loan** Lending Rates Indicator

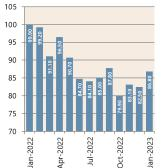


#### **Interest Rates**









**NAB Business** ... Confidence Index<sup>3</sup>

-22 -22 53

Sep--701 Jan-

Jul-22

-22

Aay-

Mar-22

-22

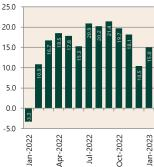
Jan-

A\$1=JPY (LHS)

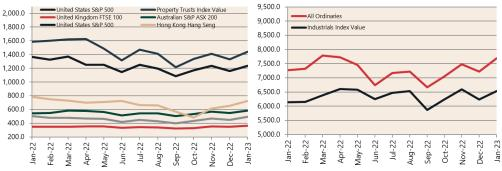
A\$1=USD (RHS)

A\$1=GBP (RHS)

A\$1=EUR (RHS)

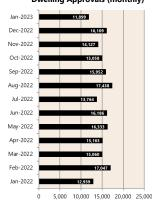


## Share Prices and Indices



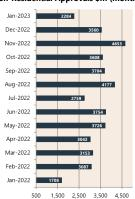
### **Private Sector** Dwelling Approvals

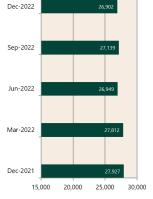
Dwelling Approvals (monthly)



Non-Residential Approvals \$m (monthly)

Dwelling Investment \$m (quarterly)





N.B. This data is compiled using publicly available publications which are produced in arrears to the current month.

The information provided within this research report should be regarded solely as a general guide. We believe that the information herein is accurate however no warranty of accuracy or reliability is given in relation to any advice or information contained in this publication and nor any responsibility for any loss or damage whatsoever arising in any way for any representation, act or omission, whether expressed or implied (including responsibility to any person or entity by reason of negligence) is accepted by Preston Rowe Paterson Australasia Pty Ltd or any of its associated offices or any officer, agent or employee of Preston Rowe Paterson Australasia Pty Ltd.