Economic Snapshot

¥95 0

¥90.0

¥85 0

¥80.0

¥75.0

¥70 0

¥65.0

Sep-21

Nov-21

Jul-21

A percentage change from previous quarter
* Based on ASC Pri released 27 July 2022
** Based on ANZ Job Advertisement Series released 10 August 2022
*** Based on NAB Monthly Business Survey release 01 August 2022
Date of Publication figures based on those available at 25 August 2022

Preston PRP Rowe Paterson

Cash Rates

Interest Rates

Exchange Rates (per \$A)

July 2022

0.800

0.700

0.600

0.500

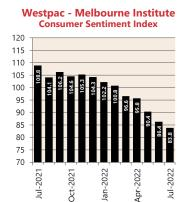
0.400

0.300

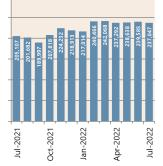
0.200



5.00% ¥110.0 90 Day Bank Bill Rate Australian 10 Yr Bond NSW Treasury 10 Yr Bond ¥105.0 Cash Rate 5 Yr Swap Rates 4.00% ¥100.0 3.00% 2.00% 1.00% 0.00% 2022 2022 -2022 Mar-2022 2022 2021 Aug-202. 2021 2021 -2022 Nov-202 Dec-202 Jan-÷ Feb-Apr--un 'n Sepť May-







NAB Business ---Confidence Index

22 22

Mar-

Jan-22

A\$1=JPY (lhs)

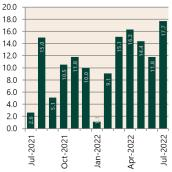
A\$1=USD (rhs

A\$1=EUR (rhs)

May-


Jul-22

A\$1=GBP

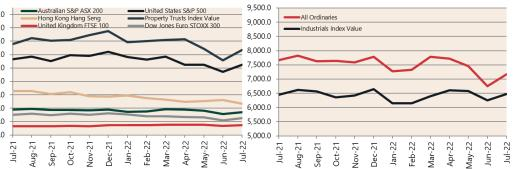


Housing Loan Lending Rates Indicator

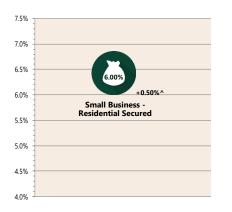
+3.8%^YoY



Share Prices and Indices

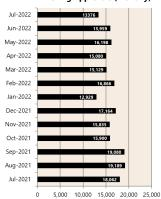


Business Loan Lending Rates Indicator



Private Sector Dwelling Approvals

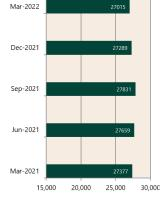
Dwelling Approvals (monthly)





Dwelling Investment \$m (quarterly)





N.B. This data is compiled using publicly available publications which are produced in arrears to the current month.

The information provided within this research report should be regarded solely as a general guide. We believe that the information herein is accurate however no warranty of accuracy or reliability is given in relation to any advice or information contained in this publication and nor any responsibility for any loss or damage whatsoever arising in any way for any representation, act or omission, whether expressed or implied (including responsibility to any person or entity by reason of negligence) is accepted by Preston Rowe Paterson Australasia Pty Ltd.