

Economic Snapshot

June 2022

0.700

0.600

0.500

0.400

0.300

0.200

A\$1=JPY (lhs)

A\$1=EUR (rhs)

Apr-22 Jun-22

Dec-21

Feb-

A\$1=GBP

^ percentage change from previous quart * Based on ABS CPI released 27 July 202

Exchange Rates (per \$A)

Cash Rates



0.10% 0.10%

Jun 2022

Mar 2022

Jun 2021

Consumer Price Index Australian All Groups*



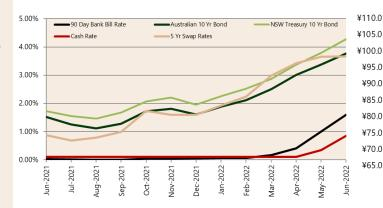
Jun 2022 126.1

+1.8%

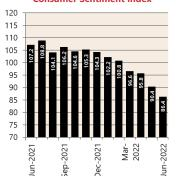
Mar 2022 123.9 +1.3%

Jun 2021 118.1 +0.8%

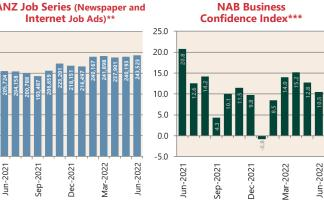
Interest Rates



Westpac - Melbourne Institute Consumer Sentiment Index



ANZ Job Series (Newspaper and

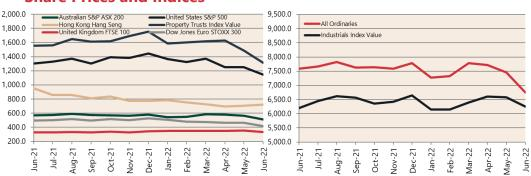


Jun-21 Aug-21 Oct-21

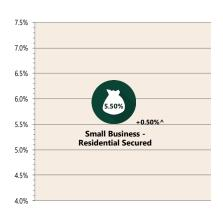
Housing Loan Lending Rates Indicator



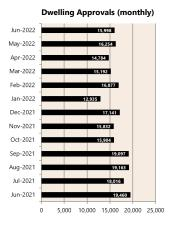
Share Prices and Indices



Business Loan Lending Rates Indicator



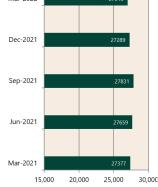
Private Sector Dwelling Approvals



May-2022 Apr-2022 Mar-2022 Feb-2022 Jan-2022 Dec-2021 Nov-2021 Oct-2021 Sep-2021 Aug-2021 Jul-2021

Non-Residential Approvals \$m (monthly)





N.B. This data is compiled using publicly available publications which are produced in arrears to the current month.

The information provided within this research report should be regarded solely as a general guide. We believe that the information herein is accurate however no warranty of accuracy or reliability is given in relation to any advice or information contained in this publication and nor any responsibility for any loss or damage whatsoever arising in any way for any representation, act or omission, whether expressed or implied (including responsibility to any person or entity by reason of negligence) is accepted by Preston Rowe Paterson Australasia Pty Ltd.