**Economic Snapshot** 

¥110.0

March 2022

0.800

^ percentage change from previous quarter \* Based on ABS CPI released 25 January 2022 \*\* Based on ANZ Job Advertisement Series released 04 April 2022 \*\*\* Based on NAB Monthly Business Survey released 08 March 2022 # Date of Publication figures based on those available at 08 April 2022

Preston PRP Rowe Paterson

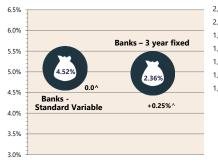
# Exchange Rates (per \$A)



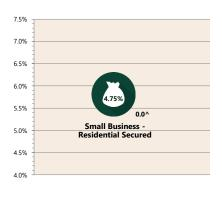
**Cash Rates** 



### **Housing Loan** Lending Rates Indicator



### **Business Loan** Lending Rates Indicator

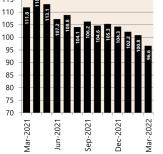




Westpac - Melbourne Institute **Consumer Sentiment Index** 120 300.000 115

**Interest Rates** 

3.00%

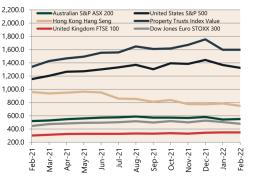


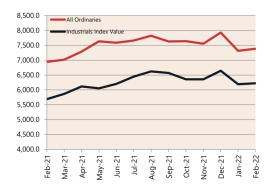
Private Sector

**Dwelling Approvals** Dwelling Approvals (monthly)

12 719

## Share Prices and Indices

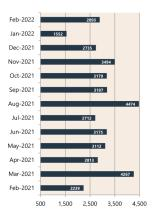




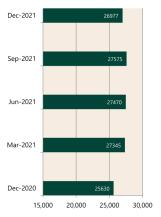
#### Non-Residential Approvals \$m (monthly)

**ANZ Job Series** (Newspaper and

Internet Job Ads)\*



Dwelling Investment \$m (quarterly)



90 Day Bank Bill Rate ustralian 10 Yr Bond SW Treasury 10 Yr Bo

250.000

200.000

150.000

100,000

50.000

0

2021

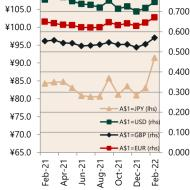
Mar-

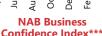
-2021

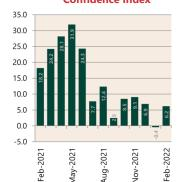
-un(

202

Sep-







May-

N.B. This data is compiled using publicly available publications which are produced in arrears to the current month.

0

Feb-2022

Jan-2022

Dec-2021

Nov-2021

Oct-202

Sep-2021

Aug-2021

Jul-2021

Jun-2021

May-2021

Apr-2021

Mar-2021

Feb-2021

The information provided within this research report should be regarded solely as a general guide. We believe that the information herein is accurate however no warranty of accuracy or reliability is given in relation to any advice or information contained in this publication and nor any responsibility for any loss or damage whatsoever arising in any way for any representation, act or omission, whether expressed or implied (including responsibility to any person or entity by reason of negligence) is accepted by Preston Rowe Paterson Australasia Pty Ltd or any of its associated offices or any officer, agent or employee of Preston Rowe Paterson Australasia Pty Ltd.

19.828

5,000 10,000 15,000 20,000 25,000

2022

Mar

2021

Dec