

## **Economic Snapshot**

May 2022

### **Cash Rates**

May 2022



Feb 2022

### Consumer Price Index Australian All Groups\*



Mar 2022 **123.9** +2.1%

May 2021

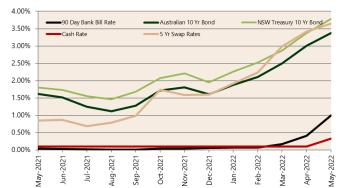


Dec 2021 121.3 +1.3%

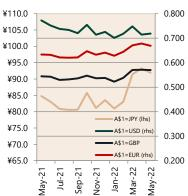


Mar 2021 **117.9** +0.6%

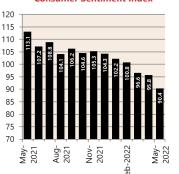
#### **Interest Rates**



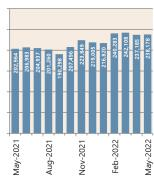
# Exchange Rates (per \$A)



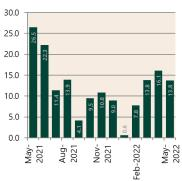
Westpac - Melbourne Institute Consumer Sentiment Index



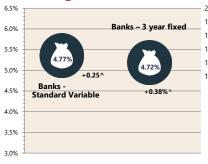
ANZ Job Series (Newspaper and Internet Job Ads)\*\*



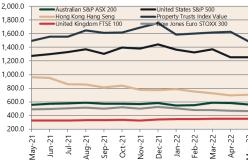
NAB Business Confidence Index\*\*\*

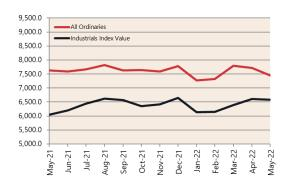


# **Housing Loan Lending Rates Indicator**

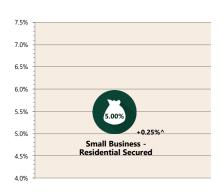


### **Share Prices and Indices**

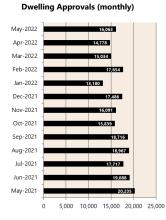


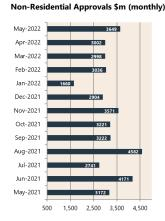


### **Business Loan Lending Rates Indicator**

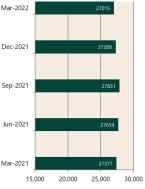


## **Private Sector**





## Dwelling Investment \$m (quarterly)



N.B. This data is compiled using publicly available publications which are produced in arrears to the current month.