

# **Economic Snapshot**

October 2022

^ percentage change from previous quarter

\* Based on ANZ Job Advertisement Series released 26 October 2022

\*\* Based on NAB Monthly Business Survey released 09 November 2022

# Date of Publication figures based on the A

#### **Cash Rates**



1.35% 0.10%

Oct 2022

Jul 2022

Oct 2021

#### **Consumer Price Index** Australian All Groups\*



Sep 2022 128.4

+7.3%<sub>^YoY</sub>



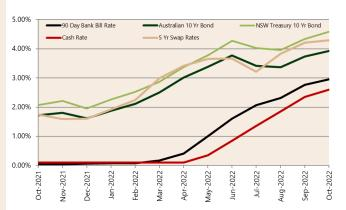
Jun 2022 126.1

+6.1%<sub>^YoY</sub>

Sep 2021 119.7

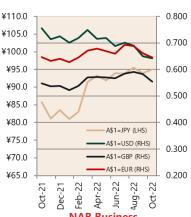
+3.0%<sub>^YoY</sub>

#### **Interest Rates**

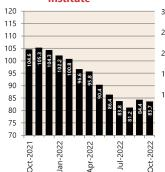


Oct-



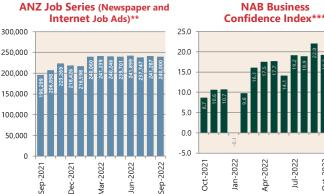


Westpac - Melbourne Institute

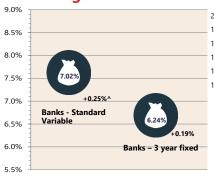


Jan-

**ANZ Job Series** (Newspaper and

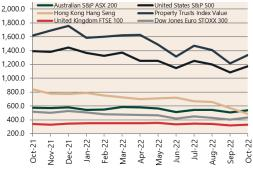


## **Housing Loan Lending Rates Indicator**



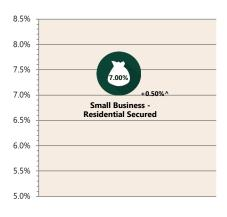
#### Share Prices and Indices

Apr-



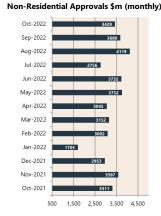


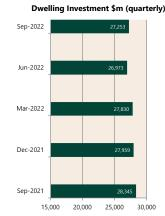
# **Business Loan Lending Rates Indicator**



## **Private Sector Dwelling Approvals**







N.B. This data is compiled using publicly available publications which are produced in arrears to the current month.

The information provided within this research report should be regarded solely as a general guide. We believe that the information herein is accurate however no warranty of accuracy or reliability is given in relation to any advice or information contained in this publication and nor any responsibility for any loss or damage whatsoever arising in any way for any representation, act or omission, whether expressed or implied (including responsibility to any person or entity by reason of negligence) is accepted by Preston Rowe Paterson Australasia Pty Ltd.