

# **Economic Snapshot**

September 2022

^ percentage change from previous quart \* Based on ABS CPI released 26 October 20 \*\* Based on ANZ Job Advertisement Series released 12 October 2022

\*\*\* Based on NAB Monthly Business Survey released 04 October 2022

# Date of Publication figures based on those available at 03 Novermber 2022

### **Cash Rates**



0.85% 0.10%

Sep 2022

Jun 2022

Sep 2021

# **Consumer Price Index** Australian All Groups\*



Sep 2022 128.4

+7.3%<sub>^YoY</sub>



Jun 2022 126.1

+6.1%<sub>^YoY</sub>



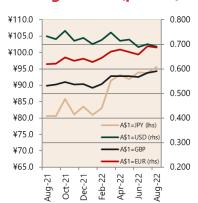
Sep 2021 119.7

+3.0%<sub>^YoY</sub>

#### **Interest Rates**



# **Exchange Rates (per \$A)**



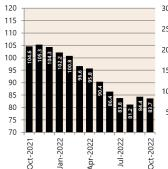
**NAB Business** 

2022

Sep-

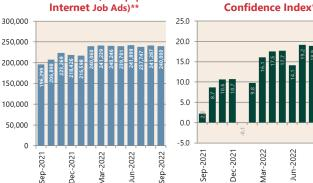
Jun-2022

Westpac - Melbourne Institute



Jan-

**ANZ Job Series** (Newspaper and

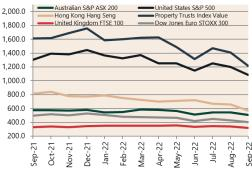


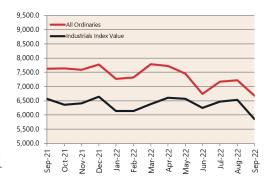
# **Housing Loan Lending Rates Indicator**



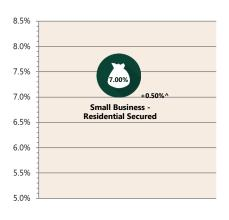
### Share Prices and Indices

Apr.

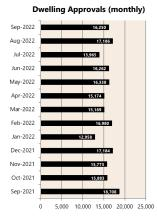


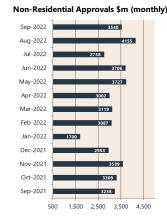


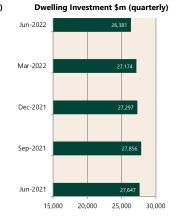
# **Business Loan Lending Rates Indicator**



# **Private Sector Dwelling Approvals**







N.B. This data is compiled using publicly available publications which are produced in arrears to the current month.

The information provided within this research report should be regarded solely as a general guide. We believe that the information herein is accurate however no warranty of accuracy or reliability is given in relation to any advice or information contained in this publication and nor any responsibility for any loss or damage whatsoever arising in any way for any representation, act or omission, whether expressed or implied (including responsibility to any person or entity by reason of negligence) is accepted by Preston Rowe Paterson Australasia Pty Ltd.