

# **Economic Snapshot**

May 2023

\* percentage change from previous quarter

\* percentage change from previous quarter

\* Based on ANZ-Roy Morgan Australian Consumer Confidence released 26 April 2023

\*\*\* Based on NAB Monthly Business Survey released 17 June 2023

# Date of Publication figures based on those available at 22 June 2023

#### **Cash Rates**



3.35% 0.35%

May 2023

Feb 2022

May 2022

#### **Consumer Price Index** Australian All Groups\*



Mar 2023 132.6

+7.0%<sub>^YoY</sub>

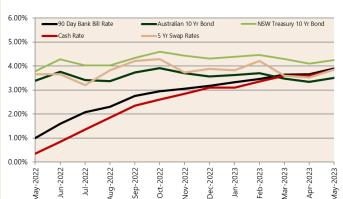


Dec 2022 130.8 +7.8%<sub>^YoY</sub>

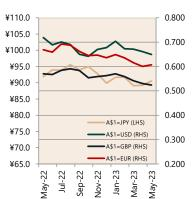
Mar 2022 123.9

# +5.1%<sub>^YoY</sub>

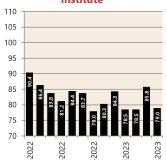
#### **Interest Rates**



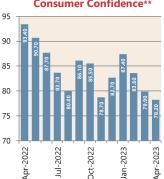




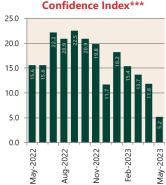




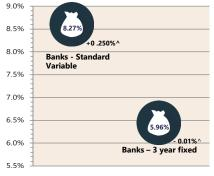
#### **ANZ-Roy Morgan Australian** Consumer Confidence\*\*



# **NAB Business**

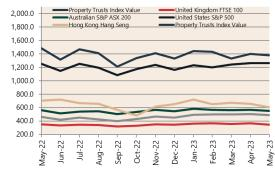


### **Housing Loan Lending Rates Indicator**




#### **Share Prices and Indices**

-ep-

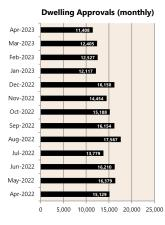




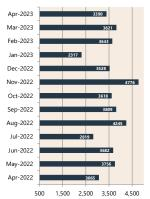
# **Business Loan Lending Rates Indicator**



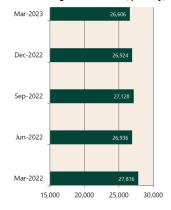
### **Private Sector Dwelling Approvals**



# Non-Residential Approvals \$m (monthly)



#### Dwelling Investment \$m (quarterly)



N.B. This data is compiled using publicly available publications which are produced in arrears to the current month.