

# **Economic Snapshot**

August 2023

percentage change from previous quart \* Based on ABS CPI released 26 July 20

\*\* Based on ANZ-Roy Morgan Australian Consumer Confidence released 12 Septembe

\*\*\* Based on NAB Monthly Business Survey released 1 Septembe

# Date of Publication figures based on those available at 15 Septembe

#### **Cash Rates**



3.85% 1.85%

Aug 2023

May 2022

Aug 2022

#### **Consumer Price Index** Australian All Groups\*



Jun 2023 133.7 +6.0%<sub>^YoY</sub>



Mar 2023 132.6 +7.0%^YoY

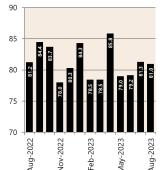


Jun 2022 126.1 +6.1%<sub>^YoY</sub>

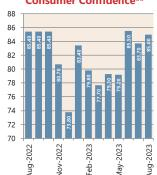
#### **Interest Rates**



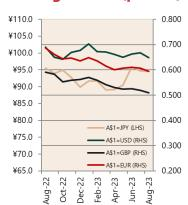




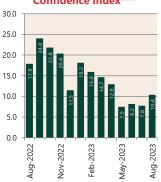
#### **ANZ-Roy Morgan Australian** Consumer Confidence\*\*



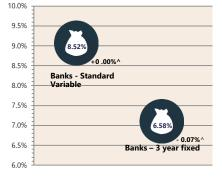
# **Exchange Rates (per \$A)**



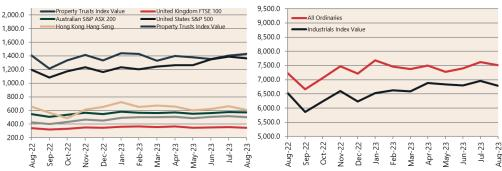
**NAB Business** Confidence Index<sup>3</sup>



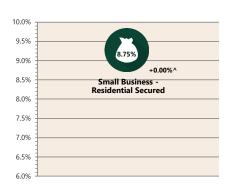
# **Housing Loan Lending Rates Indicator**



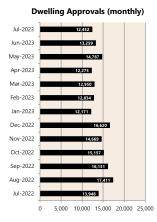
### **Share Prices and Indices**



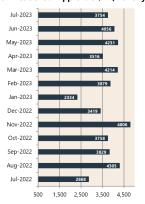
### **Business Loan Lending Rates Indicator**



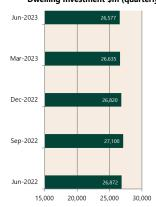
#### **Private Sector Dwelling Approvals**



# Non-Residential Approvals \$m (monthly)



#### Dwelling Investment \$m (quarterly)



N.B. This data is compiled using publicly available publications which are produced in arrears to the current month.