

Economic Snapshot

July 2023

0.800

0.700

0.600

0.500

0.400

0.300

0.200

Exchange Rates (per \$A)

^ percentage change from p * Based on ABS CPI release - based on ANZ-Roy Morgan Australian Consumer Confidence released 15 July 202:

*** Based on ANZ-Roy Morgan Australian Consumer Confidence released 15 August 202:

*** Based on NAB Monthly Business Survey released 9 August 202:

Date of Publication figures based on those available at 18 August 202:

Cash Rates



3.60% 1.35%

Jul 2023

Apr 2022

Jul 2022

Consumer Price Index Australian All Groups*



Jun 2023 133.7 +6.0%_{^YoY}

Mar 2023 132.6 +7.0%^YoY

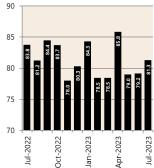
Jun 2022 126.1 +6.1%_{^YoY}

Interest Rates

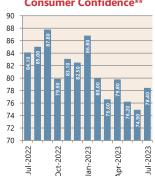




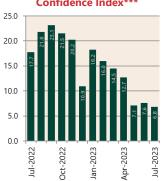
Westpac - Melbourne Institute



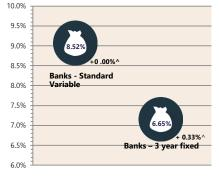
ANZ-Roy Morgan Australian Consumer Confidence**



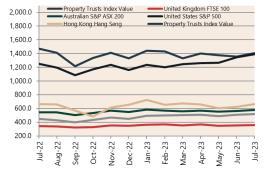
NAB Business Confidence Index³



Housing Loan Lending Rates Indicator

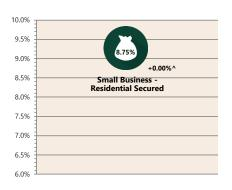


Share Prices and Indices

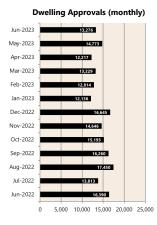




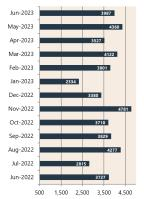
Business Loan Lending Rates Indicator



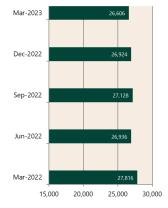
Private Sector Dwelling Approvals



Non-Residential Approvals \$m (monthly)



Dwelling Investment \$m (quarterly)



N.B. This data is compiled using publicly available publications which are produced in arrears to the current month.