

Economic Snapshot

June 2023

 percentage change from previous q
 * Based on ABS CPI released 26 July * Based on ANZ-Roy Morgan Australian Consumer Confidence released 11 July

*** Based on NAB Monthly Business Survey released 12 July

Date of Publication figures based on those available at 26 July

Cash Rates



3.85% 0.85%

Jun 2023

Mar 2022

June 2022

Consumer Price Index Australian All Groups*



Jun 2023 133.7 +6.0%_{^YoY}

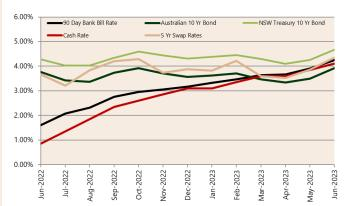


Mar 2023 132.6 +7.0%^YoY

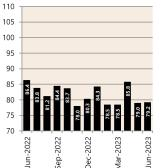


Jun 2022 126.1 +6.1%_{^YoY}

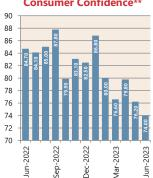
Interest Rates







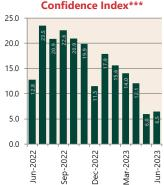
ANZ-Roy Morgan Australian



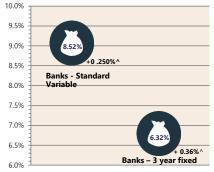
Exchange Rates (per \$A)



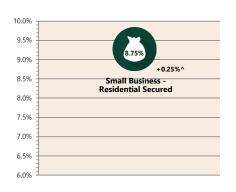
NAB Business



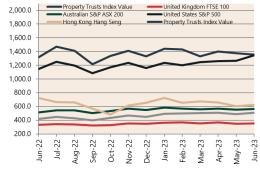
Housing Loan Lending Rates Indicator

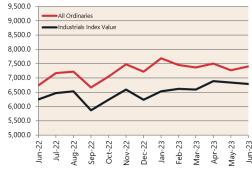


Business Loan Lending Rates Indicator

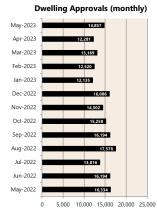


Share Prices and Indices

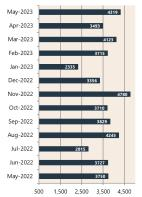




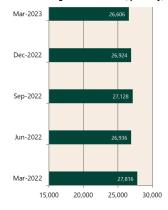
Private Sector Dwelling Approvals



Non-Residential Approvals \$m (monthly)



Dwelling Investment \$m (quarterly)



N.B. This data is compiled using publicly available publications which are produced in arrears to the current month.