

Economic Snapshot

September 2023

Exchange Rates (per \$A)

** Based on ANZ-Roy Morgan Australian Consumer Confidence released 25 October 202:

** Based on ANZ-Roy Morgan Australian Consumer Confidence released 29 September 202:

** Based on NAB Monthly Business Survey released 11 October 203:

Date of Publication figures based on those available at 25 October 202:

¥65.0

.22 Nov-22

Sep-

Cash Rates



4.10% 2.35%

Sep 2023

Jun 2022

Sep 2022

Consumer Price Index Australian All Groups*



Sep 2023 135.3

+5.4%_{^YoY}

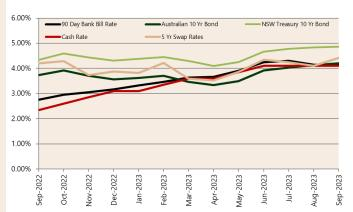


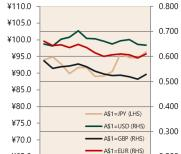
Jun 2023 133.7 +6.0%_{^YoY}



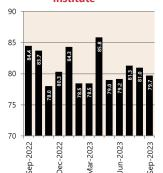
Sep 2022 128.4 +1.2%_{^YoY}

Interest Rates

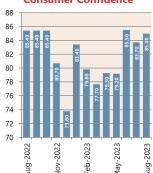




Westpac - Melbourne Institute



ANZ-Roy Morgan Australian Consumer Confidence**



NAB Business Confidence Index***

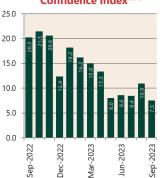
-53

Mar-√ay-≐

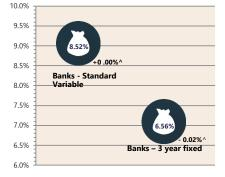
Jan

.23

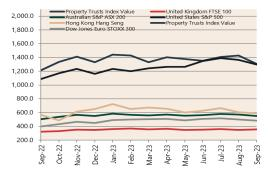
.23 -23 0.200



Housing Loan Lending Rates Indicator

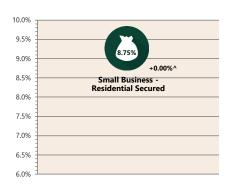


Share Prices and Indices

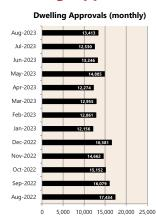




Business Loan Lending Rates Indicator



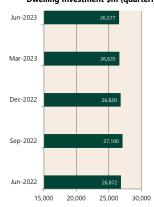
Private Sector Dwelling Approvals



Non-Residential Approvals \$m (monthly)



Dwelling Investment \$m (quarterly)



N.B. This data is compiled using publicly available publications which are produced in arrears to the current month.