

Economic Snapshot

December 2023

Exchange Rates (per \$A)

0.700

0.600

0.500

0.400

0.300

0.200

^ percentage change from previous quarter
* Based on ABS CPI released 25 October 2023
* Based on ANZ-Roy Morgan Australian Consumer Confidence released 20 December 2023
** Based on INAB Monthly Business Survey released 24 January 2024

Date of Publication figures based on those available at 24 January 2024

Cash Rates



4.10% 3.10%

Dec 2023

Sep 2022

Dec 2022

Consumer Price Index Australian All Groups*



Sep 2023 135.3 +5.4%^YoY

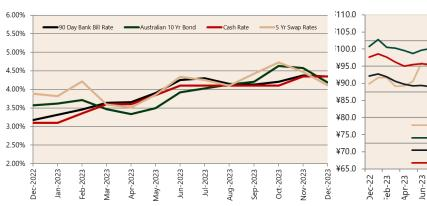


Jun 2023 133.7 +6.0%^YoY

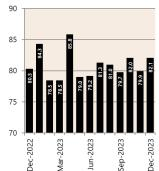


Sep 2022 128.4 +1.2%^yoy

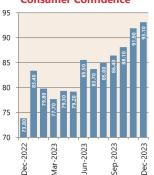
Interest Rates







ANZ-Roy Morgan Australian Consumer Confidence**



NAB Business Confidence Index***

A\$1=JPY (LHS)

A\$1=USD (RHS)

- A\$1=GBP (RHS)

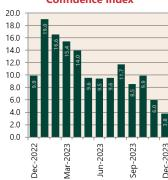
A\$1=EUR (RHS)

23

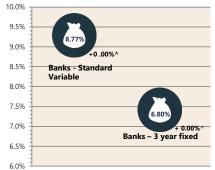
'-gn

Oct-23

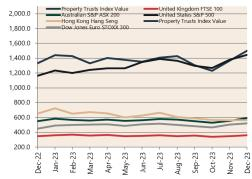
Jec-23

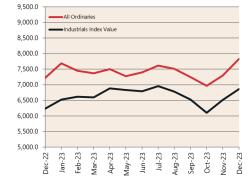


Housing Loan Lending Rates Indicator

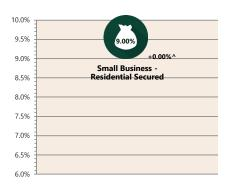


Share Prices and Indices

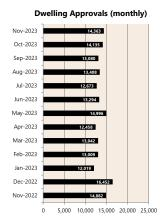




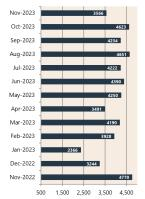
Business Loan Lending Rates Indicator



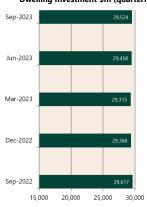
Private Sector Dwelling Approvals



Non-Residential Approvals \$m (monthly)



Dwelling Investment \$m (quarterly)



N.B. This data is compiled using publicly available publications which are produced in arrears to the current month.