Economic Snapshot

January 2024

0.800

0.700

0.600

0 500

0.400

0.300

0.200

Jan-

A\$1=JPY (LHS)

A\$1=USD (RHS)

A\$1=GBP (RHS)

A\$1=EUR (RHS)

-24

* Based on ANZ-Roy Morgan Australian Consumer Confidence released 13 February 2024 * Based on ANZ-Roy Morgan Australian Consumer Confidence released 13 February 2024 *** Based on NAB Monthly Business Survey released 13 February 2024 # Date of Publication figures based on those available at 16 February 2024

¥110.0

¥105.0

¥100.0

¥95.0

¥90.0

¥85.0

¥80.0

¥75 0

¥70.0

¥65.0

23

23

Cash Rates

PRP



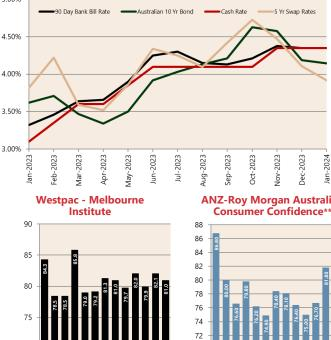
Preston

Paterson

Rowe

Interest Rates

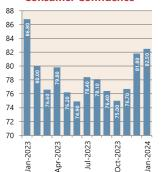
Exchange Rates (per \$A)



2024

Jan-

ANZ-Roy Morgan Australian





2024

Jan-



-Inf


Apr-

lan-

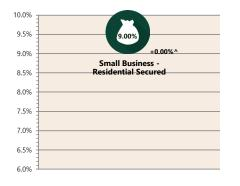
Sep-2023

23 23 23 23

Housing Loan Lending Rates Indicator



Business Loan Lending Rates Indicator



Share Prices and Indices

Jul-2023

Oct-2023

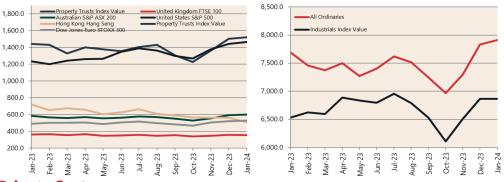
70

2023

Jan-

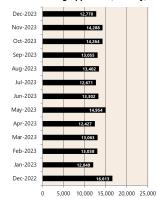
2023

Apr-



Private Sector Dwelling Approvals

Dwelling Approvals (monthly)



Non-Residential Approvals \$m (monthly)

Dwelling Investment \$m (quarterly)







N.B. This data is compiled using publicly available publications which are produced in arrears to the current month.

The information provided within this research report should be regarded solely as a general guide. We believe that the information herein is accurate however no warranty of accuracy or reliability is given in relation to any advice or information contained in this publication and nor any responsibility for any loss or damage whatsoever arising in any way for any representation, act or omission, whether expressed or implied (including responsibility to any person or entity by reason of negligence) is accepted by Preston Rowe Paterson Australasia Pty Ltd or any of its associated offices or any officer, agent or employee of Preston Rowe Paterson Australasia Pty Ltd.