

Economic Snapshot

March 2024

^ percentage change from previous quarter *Based on ANZ-Roy Morgan Australian Consumer Confidence released 24 April 2024 *Based on ANB Monthly Business Survey released 10 April 2024 *Based on NAB Monthly Business Survey released 10 April 2024 #Date of Publication figures based on those available at 24 April 2024

Cash Rates



4.35% 3.60%

Mar 2023

Dec 2023

Mar 2022

Consumer Price Index Australian All Groups*



Mar 2023 137.4

+3.6%_{^YoY}



Dec 2023 136.1 +4.1%^yoy

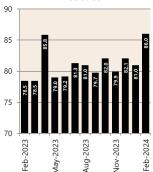


Mar 2022 132.6 +7.0%^yoy

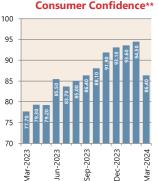
Interest Rates



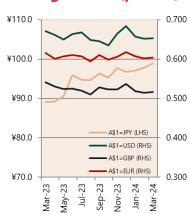




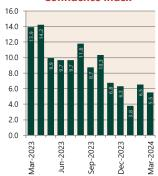
ANZ-Roy Morgan Australian



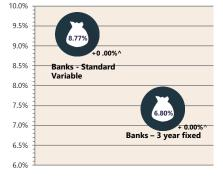
Exchange Rates (per \$A)



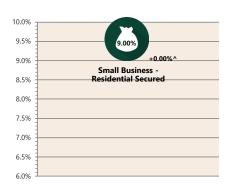
NAB Business Confidence Index**



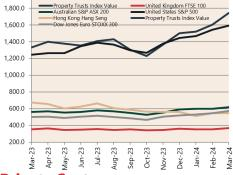
Housing Loan Lending Rates Indicator



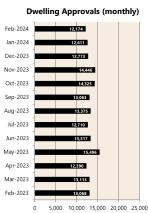
Business Loan Lending Rates Indicator



Share Prices and Indices







Non-Residential Approvals \$m (monthly)

8.500.0

8,000.0

7.000.0

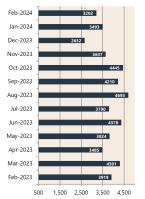
6,500.0

6,000.0

Apr-23

Jun-23

All Ordinaries



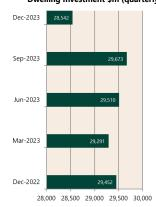
Dwelling Investment \$m (quarterly)

Jan-24

Aug-23

Jul-23

Sep-23



N.B. This data is compiled using publicly available publications which are produced in arrears to the current month.